

BERLIN **International Shoulder Course**

2021 JANUARY 7-9
BERLIN, GERMANY



Advanced healing solutions

Maximizing healing potential

Smith-Nephew

REGENESORB^o Material Replaced by bone within 24 months.*¹






Comparisons of absorption, measured via μ CT, at 6 and 18 months.²







Learn more at smith-nephew.com



Dear colleagues and friends,

due to the coronavirus pandemic the Berlin International Shoulder Course (BISC) has been postponed to January 7th – 9th, 2021. This date is fixed so please put it into your agenda!

Two aspects are clear – first, we won't be back to a normal life in early 2021 and second, BISC will be the first international shoulder event in the upcoming year. These two facts motivate us to provide you an educational event of highest scientific quality after the New Year Holidays.



It is time to reflect and ask ourselves what we really have achieved during the last decades using new technologies, sophisticated implants, and so-called "modern surgical techniques". What have been the true milestones of arthroscopic and open shoulder reconstructive procedures including rotator cuff repair, instability surgery, AC-Joint reconstruction etc.?

A second focus of BISC will be the management of complications. With increasing numbers of primary interventions, revision surgery still represents an underestimated problem that is mainly solved in specialized centers. Diagnostic strategies and therapeutic options including salvage procedures will be presented during the meeting.

Video demonstrations, re-live surgeries and mini-battles with international and national experts will complement the scientific lectures.

On behalf of the scientific committee, we are looking forward to your participation to the Berlin International Shoulder Course (BISC).

Prof. Dr. Markus Scheibel

TABLE OF CONTENTS



Welcome address

Information
International Scientific Committee
Invited Special Guest Speakers
Patronage

5 Faculty

8 Schedule

Scientific Program

13 Wednesday, January 6, 2021

14 Thursday, January 7, 2021

22 Friday, January 8, 2021

Saturday, January 9, 2021

6 Live & Re-Live Surgeries

Lunch Symposia

Brunch Symposia

46 Sponsors and Exhibitors

48 General Information

Shoulder to Shoulder

Plan. Guide. Reconstruct.

Start your registration now go to www.shoulderplanning.com





Chairman

Markus Scheibel, Switzerland/Germany

International Scientific Committee

George S. Athwal, Canada Emilio Calvo, Spain Alessandro Castagna, Italy Bernhard Jost, Switzerland

Philipp Moroder, Germany Matthew T. Provencher, USA Hiroyuki Sugaya, Japan Philippe Valenti, France

Invited Special Guest Speakers

Eiji Itoi, Japan

Jae Chul Yoo, South Korea

Patronage

























Speakers



Jens Agneskirchner



Doruk Akgün









Barco



Johannes Barth

Samuel

Antuña



Elisabeth Böhm



Pascal Boileau



Bouáicha

Wayne Z.

Philippe

Collin

Peter

Domos

Bassem

Elhassan

Florian

Freislederer

Burkhead Jr.



Achilleas Boutsiadis

















Mehmet Demirhan

Thomas R.

Emmanouil

Fandridis

Michael C.

Glanzmann

Duquin



Patrick Denard







Drumm











Stefan Greiner








FACULTY **FACULTY**









Zumstein +

SCHEDULE - THURSDAY | JANUARY 7, 2021

19:00 - 20:00





Lunch Symposium 2

Mini-battle on advanced stabilization procedures

Lunch Symposium 3

Planning your cases in shoulder surgery using the Signature ONE System

Lunch Symposium 4
A focus on Poversed Shoulder Arthroples

A focus on Reversed Shoulder Arthroplasty

WRIGHT

Lunch Symposium 5

Medacta Shoulder System — Tailored platform for individual patient needs

4dedacta

Arthrex

Registration

Welcome

Presentations

State of the art in anterior shoulder instability — What have we achieved in 2021?

Re-Live Surgery

All suture anchors, multiple use

Invited Special Guest Lecture

Milestones in management of anterior shoulder instability

Coffee Break and Exhibition

Presentations

State of the art and recent innovations in posterior shoulder instability

Live Surgery from Nice

Arthroscopic Latarjet with ENDOBUTTON™ fixation

Lunch Break, Exhibition and Lunch Symposia

Interactive Mini Battles

Non-operative vs. arthroscopic vs. open repair — Why is it still controversial?

Re-Live Surgery

Arthroscopic anatomical glenoid reconstruction

Coffee Break and Exhibition

Surgical Video Techniques – Tipps & Tricks

Innovative techniques for the treatment of anterior shoulder instability

Presentations

Management of failed shoulder instability repair

End of the First Day

07:45 - 08:00

08:00 - 09:00

09:00 - 10:00

10:00 - 10:30

10:30 - 11:00 11:00 - 12:00

12:00 - 13:00

13:00 - 14:30 14:30 - 15:30

15:30 - 16:30

16:30 - 17:00

17:00 - 18:10

18:10 - 19:10

from 19:10

SCHEDULE - SATURDAY | JANUARY 9, 2021

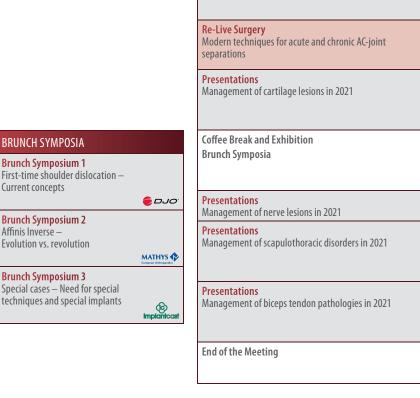
Registration

Presentations

Management of AC-joint instability in 2021







08:00 - 08:50

08:50 - 09:10

09:10 - 10:10

10:10 - 11:30

11:30 - 12:00

12:00 - 13:00

> The gentle (R)EVOLUTION

All-Suture fixation for satisfied patients

JOIN US AT BISC 2020

2009

MARKET LAUNCH

All-Suture anchor

2014

Y-KNOT® FLEX Flex System to achieve better anchor placements

2014

Y-KNOT® RC First self-punching All-Suture anchor

2017

Y-KNOT® RC with Tape Tape for broader compression

2018

TRUSHOT™ with Y-KNOT® All-in-one deployment technology for small joint

2018

Y-KNOT® PRO Cleat-less suture release technology

> CONMED WORKSHOP:

SHOULDER INJURIES
IN HIGH-LEVEL ATHLETES
Moderator: Prof. Dr. Markus Scheibel

Special aspects of the overhead athletes shoulder

PD Dr. Karl Wieser

Treatment of shoulder instability in high-level athletes: Is it any different?

Prof. Dr. Olivier Verborgt

Shoulder injuries in gymnasts – The German / The French experience

Prof. Dr. Markus Scheibel / Prof. Dr. Pascal Boileau

> CONMED LIVE SURGERY

Instability Bankart repair using the latest innovation in All-Suture Anchors

Prof. Dr. Alessandro Castagna

2019

Y-KNOT® RIBBON With a 1.3mm wide, flat, tie-able tape

GREAT INNOVATION SERIES. WHAT'S NEXT?





PROGRAM - WEDNESDAY | JANUARY 6, 2021

Kick-Off 19:00-20:00

Kick-Off Symposium

PARTICIPATE FOR FREE

The Shoulder Pacemaker

	Moroder Scheibel -	
19:00	Introduction	Scheibel 🛨
19:02	The Shoulder Pacemaker Platform	Muraccini I
19:09	Treatment of functional posterior shoulder instability using the Shoulder Pacemaker	Moroder —
19:16	Scapula tracking and EMG analysis in functional posterior shoulder instability	Fiumana 📕
19:23	External rotator weakness in overhead athletes and potential treatment using the Shoulder Pacemaker	Lanz 🚾
19:30	Discussion	
19:45	BISC Program Presentation and Invitation BISC 2021	Scheibel 🛨

PROGRAM - THURSDAY | JANUARY 7, 2021

07:45-08:00

Welcome

Why are we here?



Scheibel ==

Session 1 08:00-09:00

Presentations

State of the art in anterior shoulder instability – What have we achieved in 2021?



Scheibel 💶 | Valenti 💵

08:00	How I evaluate a patient with anterior shoulder instability in 2021?	Athwal 🖊
08:10	What is the best and safest way to reduce a dislocated shoulder?	Werthel
08:20	Bankart-Repairs in the 21st century – How do results differ from the past?	Sugaya •
08:30	Arthroscopic posterior remplissage – Did this procedure stand the test of time?	Boileau 📕
08:40	Free bone block procedures – Where are we now?	Scheibel 🛨
08:50	Past, present and future of coracoid transfer techniques	Valenti 📗

Re-Live Surgery 09:00-10:00

Re-Live Surgery

All suture anchors, multiple use



Castagna



Scheibel ...

SLAP using double loaded anchor

Rotator Cuff using triple loaded anchor 09:15

Bankart using double loaded anchor (MIBA Stitch) 09:30

PASTA-Repair from an Italien chef 09:45

Session 2 10:00-10:30

Invited Special Guest Lecture



Scheibel 1

Milestones in management of anterior shoulder instability

ltoi •

SOCIAL MEDIA AWARD

COMPETITION TIME!

Post a picture of **#BISC2021** and have the chance to win a free registration to the next Berlin International Shoulder Course.

1. Post a picture during the congress on the following networks **f O X in Y** 2. Use the hashtag #BISC2021











3. Collect as much likes and shares as possible!

The winner with the most likes under #BISC2021 will be awarded Saturday at 10:00 a.m.

PROGRAM - THURSDAY | JANUARY 7, 2021

Coffee Break and Exhibition 10:30-11:00 Session 3 **Presentations** 11:00-12:00 State of the art and recent innovations in posterior shoulder instability Moroder | Collin 11:00 ABC classification for posterior shoulder instability Scheibel + Parsons === Acute first-time posterior subluxation/dislocation -11:10 How to manage? Functional posterior shoulder instability – 11:20 Moroder -Is the pacemaker the solution? Structural posterior shoulder instability – L. Lafosse 11:30 Which technique works best? Static posterior subluxation – Any chance to cure? 11:40 Domos 😹 Locked posterior dislocation – 11:50 Wieser + Humeral reconstruction is the way to go! Live Surgery 12:00-13:00

13:00-14:30	Lunch Break and Exhibition	
	More infor	mation see page 38
13:15-14:15	Lunch Symposia	
Lunch Symposium 1	Virtual implant positioning™	Arthrex
Lunch Symposium 2	Mini-battle on advanced stabilization procedures	SmithNephew
Lunch Symposium 3	Planning your cases in shoulder surgery using the Signature ONE System	ZIMMER BIOMET Institute*
Lunch Symposium 4	A focus on Reversed Shoulder Arthroplasty	WRIGHT. FOCUSED EXCELLENCE
Lunch Symposium 5	Medacta Shoulder System — Tailored platform for individual patient needs	Medacta International ■

Live Surgery from Nice

Arthroscopic Latarjet with ENDOBUTTON™ fixation

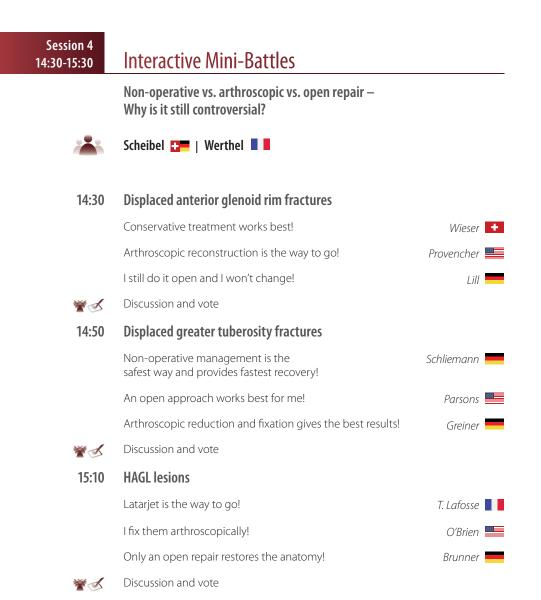


Boileau

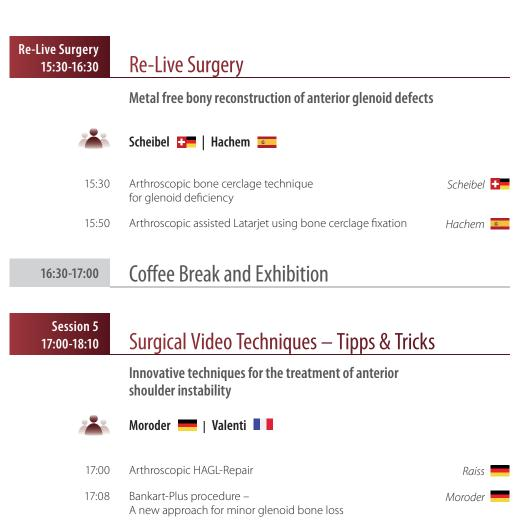


Lubiatowski ____

16



18



Arthroscopic J-graft reconstructions of glenoid bone loss

Antero-inferior glenohumeral ligament reconstruction

Dynamic anterior stabilization using the LHB for

using a palmaris longus autograft

anterior instability

Anderl ____

Collin

Zumstein 🛨

19

17:24

PROGRAM - THURSDAY | JANUARY 7, 2021

17:40	Arthroscopic glenoid fracture treatment using a button fixation technique	Patzer <u> </u>
17:48	Multifragmented glenoid fracture treatment using osteochondral darts and knotless anchors	Minkus ——
17:56	Distal tibial allograft reconstruction of the glenoid	Provencher =
18:04	3 Portal modified flexible arthroscopic Latarjet procedure	Lu *3

Session 6 18:10-19:10

Presentations

End of the First Day

Management of failed shoulder instability repair



TORNIER AEQUALIS ASCEND™ FLEX Convertible Shoulder System



130,000 Global Implantations

SURVIVORSHIP AT 2 YR FOLLOW UP

99.03% for FLEX Anatomic

96.56% for FLEX Reversed

30 COUNTRIES WORLDWIDE







19:10

Session 1 **Presentations** 08:00-09:00 State of the art in rotator cuff reconstruction – What have we achieved in 2021? Collin | | | | | | Scheibel :== 08:00 What is new in non-operative treatment Katthagen === of rotator cuff tears? My best indications for rotator cuff reconstruction Jost + 08:10 Long-term results of arthroscopic rotator cuff repair – Collin 08:20 Goal achieved? Tendon transfers for irreparable tears – Elhassan === 08:30 What works and what doesn't? 08:40 Balloon versus SCR – A biomechanical comparison Athwal | Reverse shoulder arthroplasty for cuff tear arthropathy in 2021 08:50 Castagna **Re-Live Surgery Re-Live Surgery** 09:00-10:00 Rotator cuff repair combined with REGENETEN™ bioinductive implant Scheibel 💳 | Taverna 🖽 🛭 Taverna 📆 09:00 REGENETEN Bio-Inductive Implant -Overview, Science & Clinical Data 09:20 **REGENETEN Surgical Technique** O'Brien

Coffee Break and Exhibition 10:00-10:30

Session 2 10:30-11:30

Presentations

Innovations in arthroscopic rotator cuff repair – Implication for daily clinical practice



Moroder | Valenti

10:30	Arthroscopic rotator cuff repair – Which technique should we use today?	Brunner <u> </u>
10:40	Acute massive rotator cuff tears and pseudoparesis	Jost 🛨
10:50	Patches – Rational techniques and results in 2021	Yoo 🤃
11:00	Biological considerations – Present and future	Zumstein +
11:10	Long head of biceps tendon for superior capsular reconstruction	Barth I

Session 3 11:30-12:00

O'Brien

Invited Special Guest Lecture

Tendon transfer for massive rotator cuff tears –

With or without partial repair of the rotator cuff?



Scheibel ...

The subscapularis -Revival of a forgotten musculotendinous unit Y00 ::

Valenti

22

Q&A

New Orleans Experience and Study Results

09:30

09:40





Shoulder Pacemaker™is MAS

Motion Activated Stimulation

A new paradigm in electro-stimulation

The **Shoulder Pacemaker™** is an innovative wearable electro stimulator created for patients suffering from unbalanced muscle activation in the shoulder





REHAB PROTOCOLS



PATIENT'S PACE AND NEEDS







Lunch Break and Exhibition 12:30-14:00

More information see page 38

Lunch Symposia 12:45-13:45

Lunch Symposium 6

Bone loss instructional course



Lunch Symposium 7

Shoulder injuries in high-level athletes



Lunch Symposium 8

Arthroscopic repair of massive cuff tears



Lunch Symposium 9

A 3D Pre-Operative Planning Solution: BLUEPRINT™ — Present and Future



Lunch Symposium 10

My Experience with InSpace – The Subacromial Spacer



Lunch Symposium 11

Technological advancements in shoulder arthroplasty — The future is now





The **Shoulder Pacemaker™** is the right choice to improve muscle recruitment patterns in patients suffering from various shoulder pathologies:

POSTERIOR SHOULDER INSTABILITY **ROTATOR CUFF TEAR REHAB**

SCAPULAR DYSKINESIS

REVERSE TOTAL SHOULDER ARTHROPLASTY DELTA PREHAB / REHAB

THROWING ATHLETES

WEIGHTLIFTING ATHLETES

OVERHEAD ATHLETES



NCS produces manufacture and market medical devices for sports medicine, primarily focused on orthopaedics

SPORT MEDICINE:

#TAYLOR_STITCHER **#ELITE-SPK #SHARC-FT #GT TUNNELER**

TRAUMA #MUTIFIX

REHABILITATION #SHOULDERPACEMAKER **TRAINING** #DEXTER_TRAINING_MODEL **MOTION ANALYSIS #SHOWMOTION**

Session 4 14:00-15:00	Interactive Mini-Battles	
	Rotator cuff surgery – Open questions in 2021	
	Scheibel 🟣 Werthel 📱	
14:00	Acromion morphology and critical shoulder angle	
	Malfunction follows form - Omometry matters!	Bouaicha 🛨
	I don't care about bony anatomy in cuff repairs!	Lädermann 🛨
*	Discussion and vote	
14:15	Biologic augmentation for rotator cuff repairs	
	Nothing has worked so far!	Verborgt
	There are ways to enhance healing of the cuff!	Lubiatowski 📥
*	Discussion and vote	
14:30	Upper third subscapularis tears	
	No need to repair!	Wirth +
	Reconstruction provides better results!	L. Lafosse
*	Discussion and vote	
14:45	Immobilization after rotator cuff reconstruction	
	Is not needed!	Lädermann 🛨
	Is mandatory!	Akgün 💳

Re-Live Surgery 15:00-16:00

Re-Live Surgery

Superior capsular reconstruction using long head of biceps tendon



Boutsiadis **=**

Technique for arthroscopic repair of massive cuff tears using biceps longhead

Extended Indications 15:20

15:40 Q&A

16:00-16:30

Coffee Break and Exhibition

Session 5 16:30-18:00

Surgical Video Techniques — Tipps & Tricks

Latest technologies in arthroscopic rotator cuff surgery



Collin Moroder



16:30	PASTA-Repair – An accurate and atraumatic technique	Reuther E
16:38	Transosseus rotator cuff repair – Back to the future?	Castagna 📗
16:46	Arthroscopic knotless cuff repair – The Montgolfier procedure	Neyton 📕
16:54	Arthroscopic repair of delaminated rotator cuff tears	Barco 🙇
17:02	Arthrocopic double-row subscapularis repair	Thiele 💳
17:10	Arthroscopic rotator cuff repair using bursal augmentation	Freislederer 🛨

26

Discussion and vote

PROGRAM - FRIDAY | JANUARY 8, 2021

17:18	Superior capsular reconstruction – What do we know about healing?	Scheibel 🛨
17:26	Superior capsular reconstruction using autologous tendon grafts	Kircher
17:34	Massive rotator cuff tears with partial repair and subacromial balloon – Is this reasonable?	Antuña 🔹
17:42	Arthroscopically-assisted latissimus dorsi transfer	Wieser +
17:50	Lower trapezius transfer for external rotation deficits	Elhassan 💻

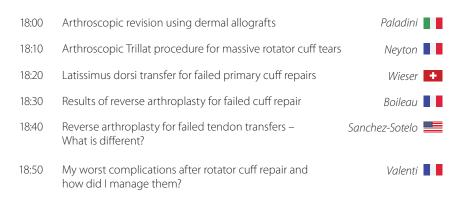
Session 6 18:00-19:00

Presentations

Strategies for irreparable rotator cuff tears or failed previous surgery



Scheibel 💳 | Valenti 💶



19:00 End of the Second Day



Session 1 08:00-08:50

Presentations

Management of AC-joint instability in 2021



08:00

joint separations



Moroder - | Scheibel

Modern classification systems and diagnostic tools for AC-

Calvo ...

08:10 Prognostic factors for acute AC-joint repair

Maziak ==

Do chronic repairs lead to less favorable outcomes? 08:30

Lädermann +

Return to sports after AC-joint reconstruction 08:40

Glanzmann +

08:50

My worst complications after arthroscopic AC-joint reconstruction and how did I manage them?

Imhoff ===

Re-Live Surgery 08:50-09:10

Re-Live Surgery

Modern techniques for acute and chronic AC-joint separations



Scheibel ...

Session 2 09:10-10:10

Presentations

Management of cartilage lesions in 2021

09:00

09:10

09:20

09:30

09:40

09:50



What works, what doesn't?

Arthroscopic glenoid resurfacing

humeral lesions

What have I learned?

Moroder - | Scheibel

Bone marrow stimulation techniques –

Osteochondral transplantation – Still an option in 2021?

Autologous chondrocyte transplantation for isolated

Metallic reconstruction of the humeral head

Glenoid resurfacing and hemiarthroplasty -

Lubiatowski

Habermeyer -

Röhm

O'Brien

Imhoff ===

Burkhead ===

X Lima Corporate



STEMLESS + TT HYBRID GLENOID

Simply better Together.

+ Humeral and Glenoid Convertibility



+ Streamlined surgical technique





Limacorporate S.p.A. Via Nazionale, 52 33038 Villanova di San Daniele del Friuli, Udine - Italy T +39 0432 945511 / F +39 0432 945512 info@limacorporate.com / limacorporate.com

[1]* Devine D, Arens D, Burelli S, Bloch HR, Boure L. In vivo evaluation of the osteointegration of new highly porous Trabecular *Titanium*™. J Bone Joint Surg Br. 2012;94-B (Suppl XXXVII):201. (* Results from pre-clinical study).

PROGRAM - SATURDAY | JANUARY 9, 2021

Coffee Break and Exhibition 10:10-11:30 Brunch Symposia More information see page 41 Brunch First-time shoulder dislocation — Symposium 1 Current concepts Brunch **MATHYS** Affinis Inverse – Evolution vs. revolution Symposium 2 Special cases — Need for special techniques and special implants Brunch Implantcast Symposium 3



Session 3 11:30-12:00

Presentations

Management of nerve lesions in 2021



11:30

11:40

11:50



Moroder | Scheibel

Arthroscopic brachial plexus release –

My indication, my technique, my results

1 Lafosse

T. Lafosse

Release and tendon transfer in the obstetrical brachial plexus paralysis sequelae

Decompression of the suprascapular nerve in 2021

Demirhan C

Session 4 12:00-13:00

Presentations

Management of scapulothoracic disorders in 2021



12:00

12:10

12:20

12:30

12:40

12:50



Snapping scapular syndrome

Tendon transfers around the scapula

My indication, my technique, my results

Pectoralis minor syndrome

Scapulothoracic fusion –



Scapulothoracic pathologies – An overview

Clinical evaluation of the scapulothoracic joint

Elhassan ===

Athwal 🟴

Werthel |

Sanchez-Sotelo

Elhassan ===

Demirhan C

PROGRAM - SATURDAY | JANUARY 9, 2021

Session 5 13:00-14:00

Presentations

Management of biceps tendon pathologies in 2021







	Yoo	Biceps pathologies – Which challenges do we face in 2021?	13:00
	Lacheta	SLAP lesions in young athletes – Always preserve?	13:10
#	Schrøder	Efficacy of labral repair, biceps tenodesis or sham surgery in SLAP II lesions – Facts of a randomized controlled trial	13:20
	Patzer	Arthroscopic suprapectoral biceps tenodesis – Keep it simple	13:30
	Kerschbaum	Implant free biceps loop tenodesis – The best of two worlds	13:40
	Milenin	All-arthroscopic proximal subpectoral biceps tenodesis – The true pain reliever	13:50

14:00

Farewell



Scheibel 17



DONJOY® **ULTRASLING® QUADRANT**

- Applicable for various indications of the shoulder
- Adjustable in 3 dimensions, individually and without tools

Service-Hotline: 0180 1 676 333 www.DJOglobal.de

DJO Brunch Symposium

First-time shoulder dislocation – Current concepts

Prof. Dr. Eiji Itoi, Prof. Dr. Markus Scheibel and Dr. Marvin Minkus

January 9, 2021, 10:15-11:15



Visit also our virtual DJO World: https://djo.expo-ip.com/stand/1104



Live & Re-Live Surgeries

Thursday | January 7, 2021

All suture anchors, multiple use January 7, 2021, 09:00-10:00



SmithNephew









SLAP using double loaded anchor 09:00

09:15 Rotator Cuff using triple loaded anchor

09:30 Bankart using double loaded anchor (MIBA Stitch)

PASTA-Repair from an Italien chef 09:45

> Arthroscopic Latarjet with ENDOBUTTON™ fixation January 7, 2021, 12:00-13:00























15:30 Arthroscopic bone cerclage technique for glenoid deficiency

Scheibel +

Arthroscopic assisted Latarjet using bone cerclage fixation 15:50

Hachem =

Re-Live Surgeries

Friday | January 8, 2021

Rotator cuff repair combined with REGENETEN™ bioinductive implant January 8, 2021, 09:00-10:00





Scheibel 🔚 | Taverna 🛅 🛭





REGENETEN Bio-Inductive Implant -09:00 Overview, Science & Clinical Data

O'Brien

Taverna 🛨 📗

REGENETEN Surgical Technique 09:20

O'Brien

09:40 A&O

09:30

Superior capsular reconstruction using long head of biceps tendon January 8, 2021, 15:00-16:00

New Orleans Experience and Study Results





Boutsiadis ≔

Technique for arthroscopic repair of massive cuff tears 15:00 using biceps longhead

15:20 Extended Indications

15:40 Q&A



Saturday | January 9, 2021

Modern techniques for acute and chronic **AC-joint separations** January 9, 2021, 08:50-:09:10



37



Scheibel 1

36

Kick-Off Wednesday | January 6, 2021 Symposium KOS 1 Kick-Off Symposium — The Shoulder Pacemaker ncs January 6, 2021, 19:00-20:00 Moroder | Scheibel == Introduction Scheibel # 19:00 The Shoulder Pacemaker Platform 19:02 Muraccini | 19:09 Treatment of functional posterior shoulder instability using Moroder = the Shoulder Pacemaker Scapula tracking and EMG analysis in functional posterior 19:16 Fiumana | shoulder instability External rotator weakness in overhead athletes and Lanz 19.23 potential treatment using the Shoulder Pacemaker 19:30 Discussion Scheibel # 19:45 BISC Program Presentation and Invitation BISC 2021 Lunch Thursday | January 7, 2021 Symposia Virtual implant positioning™ Arthrex January 7, 2021, 13:15-14:15 Parsons === Why I use pre-operative planning? Denard == Do different programs produce the same results and why Parsons == VIP is different? First european experiences using VIP Petré |



System Rationale and Clinical Outcomes

Pre-operative Planning for Complex RSA Cases

Collin

LS 5 Medacta Shoulder System —
Tailored platform for individual patient needs
January 7, 2021, 13:15-14:15







Design rationale and early clinical results

Hertel 🛨

MyShoulder – Planning and PSI

Müller ===

MyShoulder GRAB –

Monnin

Customized autologus glenoid reconstruction

Biomechanics of RTSA – Best position and implant design

Zumstein 🛨

Discussion and Q&A session

Jost +

Lunch Symposia

Friday | January 8, 2021

S 6 Bone loss instructional course January 8, 2021, 12:45-13:45





Provencher ===



Tips and lessons learned for dynamic anterior stabilization

Lädermann 🛨

What's critical glenoid bone loss in shoulder instability?

Moroder -

New iliac crest concept avoiding the use of screws and buttons

Hachem 💻





Shoulder injuries in high-level athletes CONMED January 8, 2021, 12:45-13:45 Scheibel :== Wieser 🛨 Special aspects of the overhead athlete shoulder Treatment of shoulder instability in high-level athletes – Verborgt Is it any different? Shoulder injuries in gymnasts – The german experience Scheibel # Shoulder injuries in gymnasts – The french experience Boileau LS 8 Arthroscopic repair of massive cuff tears ZIMMER BIOMET January 8, 2021, 12:45-13:45 Boutsiadis 🚟 | Kircher 💳 | Verborgt 💵 Hamstring tendon patch for cuff tears Kircher Boutsiadis **E** Superior capsule repair with biceps My best irreparable cuff cases Verborgt 0&A A 3D Pre-Operative Planning Solution: WRIGHT BLUEPRINT[™] – Present and Future January 8, 2021, 12:45-13:45 Neyton Neyton | Golden Rules



Non-operative vs. surgical management

Athwal | *

Itoi •

Minkus ==

Scheibel 📅

*s*tryker

© Exactech

Antuña 💌

Yoo 😂

Barco 🐷

Drumm ===

GUO"

What is the future?

BS 2 Affinis Inverse — Evolution vs. revolution
January 9, 2021, 10:15-11:15





Reuther ==

Affinis Inverse – Addressing the challenges of the Grammont philosophy



Affinis Inverse -

Clinical outcome based on complications



Fracture Inverse - Are there clinical advantages?



BS 3 Special cases — Need for special techniques and special implants
January 9, 2021, 10:15-11:15





Fandridis 🚟

Total shoulder arthroplasty – Past, present and future



Hallmara

Glenoid bone loss in shoulder arthroplasty – What to do?

Hellmers —

Cuff Tear Arthroplasty for the treatment of glenohumeral arthrosis with deficient rotator cuff

Fandridis **E**

Custom implants

Papagelopoulos ==







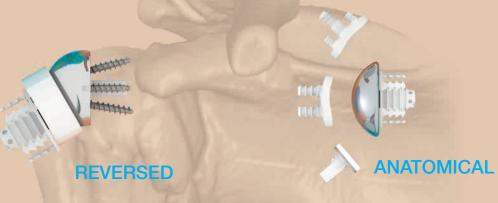
Live/by GL ever

59, quai Rambaud - CS 80059 - 69285 Lyon cedex 02 France information@valdisereshoulder.com

Information@valdisereshoulder.co Contact registration secretariat:

registration@valdisereshoulder.com - 33 (0)4 78 17 62 58

EASYTECH®STEMLESS



5 years of follow-up More than 3000 implanted





The Berlin International Shoulder Course likes to thank the following companies for their support!

Platinum Sponsors



Gold Sponsors







Silver Sponsors











Bronze Sponsors











Exhibitors and Sponsors













MEDACTA SHOULDER SYSTEM

Tailored Platform for Individual Patient Needs











Come to visit us





The **FUTURE** of Soft Tissue Repair



When needed
DYNACORD™ Suture's

Smart Technology Exhibits
Axial Shortening

For more information, please contact your local sales representative.



GENERAL INFORMATION

Meeting Dates

January 7 – 9, 2021

Official Language

English, simultaneous translation will not be provided

Chairman

Prof. Dr. Markus Scheibel Schulthess Clinic Zurich, Switzerland Charité – Universitaetsmedizin Berlin, Germany

Organizer and Registration

Congress Compact 2C GmbH Julie-Amandine Lamotte Joachimsthaler Strasse 10 10719 Berlin Germany

Phone +49 30 88727370 Fax +49 30 887273710

E-Mail info@berlin-shoulder-course.com

Participation Fees

ONLINE

Participation Fee – Wednesday	Free
Participation Fee – Thursday - Saturday	700 €*
Day Ticket – Thursday	350 €*
Day Ticket – Friday	350 €*
Day Ticket – Saturday	250 €*

^{*} All prices plus tax.

Participants from Eastern Europe and Asia will get a reduction of 30% of the registration fees.



BITER®

Blceps TEndon Releaser – One hand grip to success







Under the direction of Ph. Valenti M. Scheibel

The Next Generation in Tensionable Knotless Technology



Bankart instability simple stitch repair with Knotless FiberTak® anchors



Upper border subscapularis mattress stitch repair with knotless tensionable anchors



Lateral epicondylar reverse figure-eight stitch repair with one knotless tensionable anchor

3.9 mm Knotless Corkscrew® PEEK anchor

> 1.8 mm Knotless FiberTak® soft anchor

3 mm Knotless SutureTak® PEEK anchor

Just Pass It, Cinch It, Cut It







Knotless repairs save time compared to knotted repairs1 and eliminate the risk of knot impingement and migration.

Arthrex, Inc. CC1-00014-EN_B. Naples, FL; 2016.

www.arthrex.com

© Arthrex GmbH, 2019. All rights reserved.

Global registry validation with:



Surgical Outcomes System www.surgicaloutcomesystem.com

